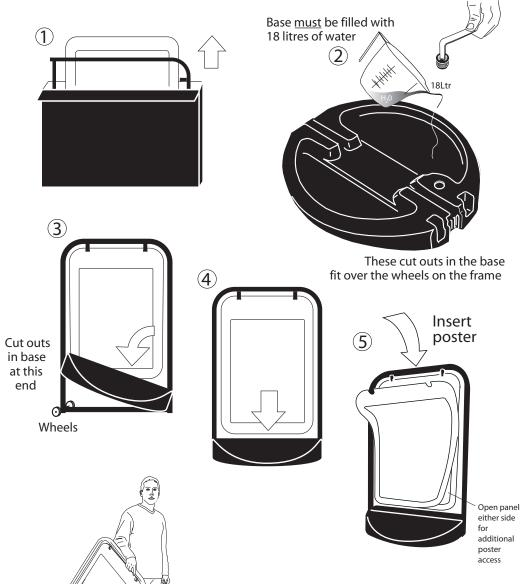
## Swinger 3000 & Poster Insert

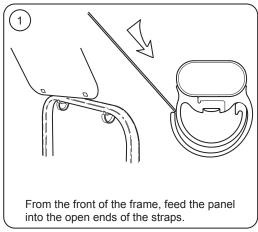
Assembly Instructions

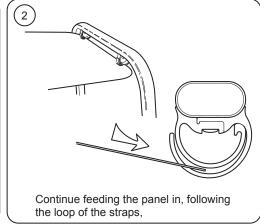


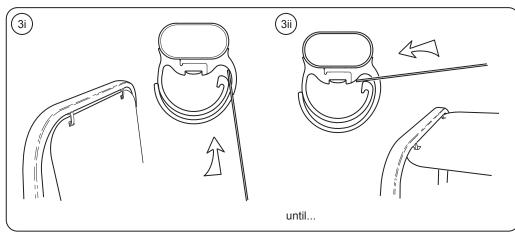
Once assembled, the whole sign can be easily moved without the need to remove the base.

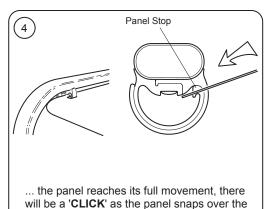
We wish to point out that it is the responsibility of the shop owner/user to ensure that the siting of this pavement sign complies with all the local By Laws and Highway Regulations.

## Panel Installation









Panel Stop inside the strap.

